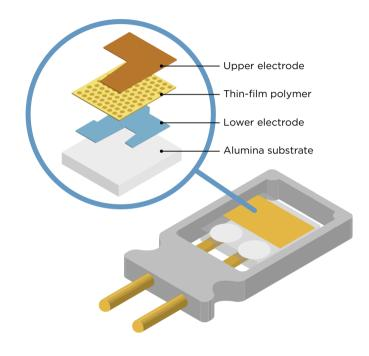
VAISALA

TECHNOLOGY DESCRIPTION www.vaisala.com

Vaisala PEROXCAP[®] Sensor for Measuring Vaporized Hydrogen Peroxide, Relative Saturation and Relative Humidity



Unique capacitive thin-film polymer sensor for repeatable measurement

PEROXCAP sensor technology works using measurements from two HUMICAP® sensors. Vaisala HUMICAP sensors guarantee quality and reliability, with their reputation for repeatability, accuracy, excellent long-term stability, and negligible hysteresis even in the most demanding high-concentration H₂O₂ applications in atmospheric pressure. HUMICAP sensor is a thin-film polymer sensor consisting of a substrate on which a thin polymer film is deposited between two electrodes. The polymer film absorbs or releases vapor

according to humidity changes in the environment. As the humidity changes, the dielectric properties of the polymer film change, and so does the capacitance of the sensor. The instrument's electronics measure the capacitance of the sensor and convert it into a humidity reading.

The upper electrode is made of corrosion resistant conductive material and functions as one of the two electrodes in the capacitor.

It **protects the active material** of the sensor from dust, dirt and conductive particles. The thin film polymer is sandwiched between the two electrodes. This conductive layer still lets through water and H_2O_2 vapor.

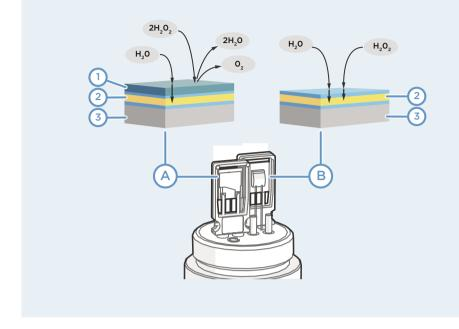
PEROXCAP's Unique Benefits

- Repeatable measurement
- Excellent long-term stability
- In addition to H₂O₂ ppm measurement, the sensor also measures humidity and temperature when combined with an additional temperature sensor.
- Tolerates high humidity and measures accurately even in 100% relative saturation
- Long lifetime of the product
- Accurate measurement with a traceable H₂O₂ factory calibration
- Long annual calibration interval
- Easy on-site calibration

The advanced upper electrode is one of the secrets behind a cutting-edge humidity sensor.

The thin-film polymer absorbs water and H_2O_2 vapor. The amount is proportional to the ambient relative humidity (sensor with catalytic layer) or relative saturation (sensor without catalytic layer) depending on the sensor in question (A or B). It **amplifies the amount of water and** H_2O_2 in the air. We synthesize our own polymers in order to optimize its performance.

The lower electrode is made of corrosion resistant conductive material and functions as one of the two electrodes in the capacitor.



Operating principle of PEROXCAP measurement

- A HUMICAP sensor with a catalytic layer (under the probe filter). This sensor only senses water vapor.
- B HUMICAP sensor without a catalytic layer (under the probe filter). This sensor senses the air mixture with both hydrogen peroxide vapor and water vapor.
- Catalytic protection layer over the thin-film polymer. This layer catalyzes hydrogen peroxide into water and oxygen and prevents it from entering the sensing polymer.
- 2 Thin-film polymer between two electrodes.
- 3 Alumina substrate.

Intelligent PEROXCAP measurement technology

PEROXCAP measurement uses two HUMICAP sensors: one HUMICAP sensor with a catalytic layer and the other one without the catalytic layer. The catalytic layer catalyzes hydrogen peroxide from the vapor mixture. Therefore, the HUMICAP sensor with the catalytic layer only senses water vapor, providing a measurement of partial water pressure, i.e. relative humidity (RH). The other HUMICAP sensor without the catalytic layer senses the air mixture with both hydrogen peroxide vapor and water vapor. The difference between the readings from these two sensors indicates the vapor concentration of H_2O_2 .

Repeatable measurement even in high humidity environments

The PEROXCAP sensor is warmed, which provides reliable measurement even in environments where humidity is near saturation. The heating prevents condensation on the sensor.

The intelligent measurement technology including the chemical purge function helps maintain measurement accuracy between calibration intervals in challenging hydrogen peroxide environments. The purging process involves rapid heating of the sensor to remove possible impurities. The unique PEROXCAP technology has been developed to provide stable and repeatable measurements.

Up to three measurements for comprehensive bio-decontamination monitoring

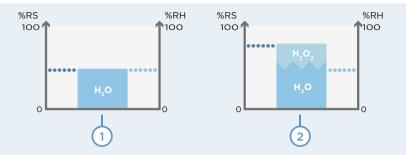
Combining the PEROXCAP sensor with an additional temperature sensor allows up to three measurement parameters: hydrogen peroxide vapor concentration, temperature, and humidity, referring to both relative humidity and relative saturation.

Water and hydrogen peroxide have a very similar molecular structure, and they both affect the humidity of the air in which they are present.

- Relative saturation is a parameter that indicates the humidity of the air caused by both H₂O₂ vapor and water vapor. When relative saturation reaches 100 %RS, the vapor mixture starts to condense.
- Relative humidity is a parameter that indicates the humidity of the air caused only by water vapor.

Traceable H₂O₂ factory calibration

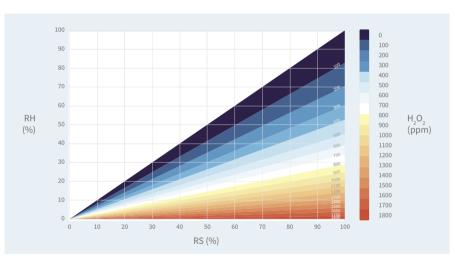
Every PEROXCAP sensor is manufactured at Vaisala's own cleanroom and individually calibrated at the Vaisala factory. Both H₂O₂ and RH calibrations are traceable to international SI units which ensures that the measured values represent the real environment.



Effect of H₂O and H₂O₂ on relative saturation (RS) and relative humidity (RH)

- 1 Space without H_2O_2 vapor. When H_2O_2 vapor is not present, relative saturation equals relative humidity.
- 2 Same space with H₂O₂ vapor introduced. Relative saturation is higher than relative humidity.

For example, at 20 °C with an H₂O₂ concentration of 500 ppm, the humidity level 25%RH is equivalent to 60%RS. When this gas mixture starts to condense, i.e. when RS is 100%. RH is 45%.



As an example, at 20 °C and 500 ppm hydrogen peroxide, the humidity level 25%RH is equivalent to 60%RS. When this gas mixture starts to condense (relative saturation being 100%), relative humidity is 45%.

Please contact us at www.vaisala.com/requestinfo



Ref. B211653EN-B ©Vaisala 2017 This material is subject to copyright protection, with all copyrights retained by Vaisala and its individual partners. All rights reserved. Any logos and/or product names are trademarks of Vaisala or its individual partners. The reproduction, transfer, distribution or storage of information contained in this brochure in any form without the prior written consent of Vaisala is strictly prohibited. All specifications - technical included - are subject to change

www.vaisala.com

VAISALA

more information