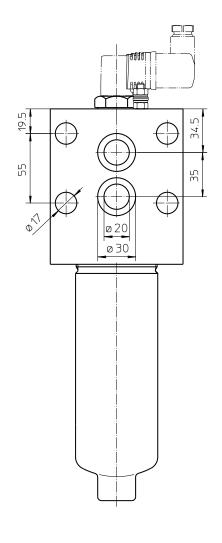
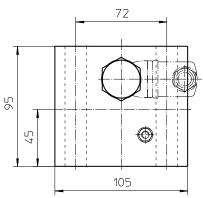
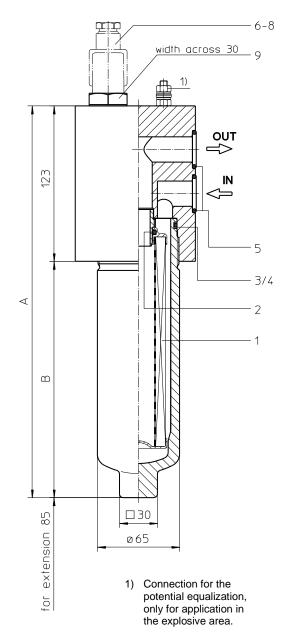
## Series HPX 60-150 DN20 PN315







#### Dimensions:

Dillicitatoria.						
type	HPX 60	HPX 150				
connection	DN 20					
A	245	310	419			
В	122	187	296			
weight	9,5 kg	10 kg	11,5 kg			
volume tank	0,3 l	0,4 l	0,6 I			

Dimensions: mm

Designs and performance values are subject to change.



### Pressure Filter Series HPX 60-150 DN20 PN315

#### **Description:**

Pressure filter series HPX 60-150 have a working pressure up to 315 bar. Pressure peaks can be absorbed with a sufficient safety margin. The HPX-filters are flanged to the mounting-surface.

The filter element consists of star-shaped, pleated filter material, which is supported on the inside by a perforated core tube and is bonded to the end caps with a high-quality adhesive. The flow direction is from outside to inside. Filter elements are available down to  $~5~\mu m_{(c)}.$  Finer filtration is available upon request.

For cleaning the stainless steel mesh element (see special leaflets 21070-4 and 39448-4) or changing the filter element, remove the filter bowl and take out the element. The mesh elements are not guaranteed to maintain 100% performance after cleaning.

Eaton filter elements are known for high intrinsic stability and an excellent filtration capability, a high dirt-retaining capacity and a long service life.

Eaton filter can be used for petroleum-based fluids, HW emulsions, water glycols, most synthetic fluids and lubrication fluids. Consult factory for specific fluid applications.

Eaton filter elements are available up to a pressure resistance of  $\Delta p$  160 bar and a rupture strength of  $\Delta p$  250 bar

The internal valves are integrated into the centering pivot for the filter element. After reaching the opening pressure the by-pass valve causes that an unfiltered partial flow passes the filter.

With the reverse valve a protection of the filter element is given when having a reverse flow inside the filter. The reverse flow will not be filtered.

#### Type index:

Complete filter: (ordering example)

**HPX. 90. 10VG. HR. E. P. -. F. 4. -. -. AE**1
2
3
4
5
6
7
8
9
10
11
12

1 series:

HPX = pressure filter, manifold mounted

2 **nominal size:** 60, 90, 150

3 filter-material:

80G, 40G, 25G stainless steel wire mesh 25VG, 16VG, 10VG, 6VG, 3VG microglass

4 filter element collapse rating:

30 =  $\Delta p$  30 bar

HR =  $\Delta p$  160 bar (rupture strength  $\Delta p$  250 bar)

5 filter element design:

E = single-end open

6 sealing material:

P = Nitrile (NBR) V = Viton (FPM)

7 filter element specification:

- = standard VA = stainless steel

IS06 = for HFC applications, see sheet-no. 31601

8 process connection:

F = manifold mounted

9 process connection size:

4 = DN20

10 | filter housing specification:

- = standard

IS06 = for HFC applications, see sheet-no. 31605

11 internal valve:

- = without

S1 = with by-pass valve ∆p 3,5 bar S2 = with by-pass valve ∆p 7,0 bar R = reversing valve, Q ≤ 70,06 l/min

12 clogging indicator or clogging sensor:

- = without

AOR = visual, see sheet-no. 1606 AOC = visual, see sheet-no. 1606

AE = visual-electric, see sheet-no. 1615 VS5 = electronic, see sheet-no. 1619

To add an indicator/sensor to your filter, use the corresponding indicator data sheet to find the indicator details and add them to the filter assembly model code.

Filter element: (ordering example)

**01E. 90. 10VG. HR. E. P. -**1 | 2 | 3 | 4 | 5 | 6 | 7

1 series:

01E. = filter element according to company standard

2 | nominal size: 60, 90, 150

3 - 7 see type index-complete filter

.

#### Technical data:

operating temperature: -10°C to +100°C

operating medium mineral oil, other media on request

max. operating pressure: 315 bar test pressure: 450 bar

process connection: manifold mounted

housing material: C-steel

sealing material: Nitrile (NBR) or Viton (FPM), other materials on request

installation position: vertical

Classified under the Pressure Equipment Directive 2014/68/EU for mineral oil (fluid group 2), Article 4, Para. 3. Classified under ATEX Directive 2014/34/EU according to specific application (see questionnaire sheet-no. 34279-4).

#### Pressure drop flow curves:

#### Filter calculation/sizing

The pressure drop of the assembly at a given flow rate Q is the sum of the housing  $\Delta p$  and the element  $\Delta p$  and is calculated as follows:

 $\Delta p$  assembly =  $\Delta p$  housing +  $\Delta p$  element  $\Delta p$  housing = (see  $\Delta p = f(Q)$  - characteristics)

$$\textit{Ap element (mbar)} = Q \left( \frac{l}{min} \right) x \; \frac{\textit{MSK}}{10} \left( \frac{mbar}{l/min} \right) \; x \; v \left( \frac{mm^2}{s} \right) \; x \; \frac{p}{0.876} \; \left( \frac{kg}{dm^3} \right)$$

For ease of calculation our Filter Selection tool is available online at <a href="www.eaton.com/hydraulic-filter-evaluation">www.eaton.com/hydraulic-filter-evaluation</a>

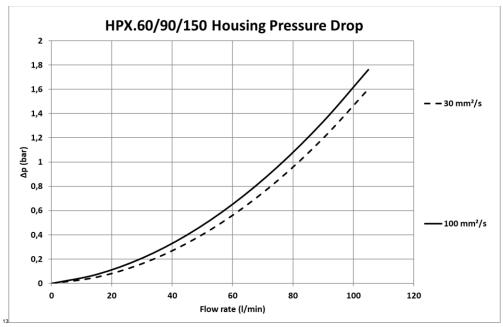
#### Material gradient coefficients (MSK) for filter elements

The material gradient coefficients in mbar/(l/min) apply to mineral oil (HLP) with a density of 0,876 kg/dm³ and a kinematic viscosity of 30 mm²/s (139 SUS). The pressure drop changes proportionally to the change in kinematic viscosity and density.

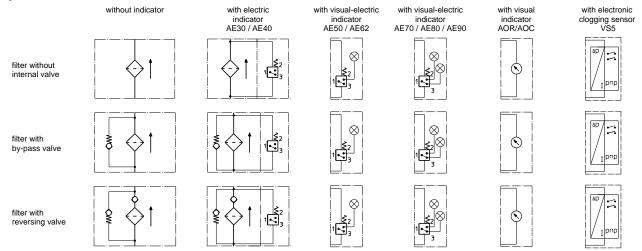
HPX	VG				G			
	3VG	6VG	10VG	16VG	25VG	25G	40G	80G
60	5,438	3,775	2,417	2,104	1,438	0,2205	0,1635	0,1526
90	3,271	2,271	1,454	1,266	0,865	0,1333	0,0988	0,0922
150	1,952	1,355	0,867	0,755	0,516	0,0796	0,0590	0,0551

#### $\Delta p = f(Q)$ – characteristics according to ISO 3968

The pressure drop characteristics apply to mineral oil (HLP) with a density of 0,876 kg/dm³. The pressure drop changes proportionally to the density.



#### Symbols:



#### Spare parts:

item	qty.	designation	dimension			article-no.	
		_	HPX 60	HPX 90	HPX 150		
1	1	filter element	01E.60	01E.90	01E.150		
2	1	O-ring	22 x 3,5			304341 (NBR)	304392 (FPM)
3	1	O-ring	54 x 3		304657 (NBR)	304720 (FPM)	
4	1	support ring	61 x 2,6 x 1		304660		
5	2	O-ring	24 x 3		303038 (NBR)	304397 (FPM)	
6	1	clogging indicator visual	AOR or AOC		see sheet-no. 1606		
7	1	clogging indicator visual-electric	AE		see sheet-no. 1615		
8	1	clogging sensor electronic	VS5		see sheet-no. 1619		
9	1	screw plug	20913-4		309817		

item 9 execution only without clogging indicator or clogging sensor

#### **Test methods:** Filter elements are tested according to the following ISO standards:

ISO 2941 Verification of collapse/burst resistance
ISO 2942 Verification of fabrication integrity
ISO 2943 Verification of material compatibility with fluids
ISO 3723 Method for end load test
ISO 3724 Verification of flow fatigue characteristics
ISO 3968 Evaluation of pressure drop versus flow characteristics
ISO 16889 Multi-pass method for evaluating filtration performance

North America 44 Apple Street Tinton Falls, NJ 07724 Toll Free: 800 656-3344 (North America only) Tel: +1 732 212-4700

Europe/Africa/Middle East Auf der Heide 2 53947 Nettersheim, Germany Tel: +49 2486 809-0

Friedensstraße 41 68804 Altlußheim, Germany Tel: +49 6205 2094-0

An den Nahewiesen 24 55450 Langenlonsheim, Germany Tel: +49 6704 204-0 Greater China No. 7, Lane 280, Linhong Road Changning District, 200335 Shanghai, P.R. China Tel: +86 21 5200-0099

Asia-Pacific 100G Pasir Panjang Road #07-08 Interlocal Centre Singapore 118523 Tel: +65 6825-1668

# For more information, please email us at *filtration* @eaton.com or visit www.eaton.com/filtration

© 2021 Eaton. All rights reserved. All trademarks and registered trademarks are the property of their respective owners. All information and recommendations appearing in this brochure concerning the use of products described herein are based on tests believed to be reliable. However, it is the user's responsibility to determine the suitability for his own use of such products. Since the actual use by others is beyond our control, no guarantee, expressed or implied, is made by Eaton as to the effects of such use or the results to be obtained. Eaton assumes no liability arising out of the use by others of such products. Nor is the information herein to be construed as absolutely complete, since additional information may be necessary or desirable when particular or exceptional conditions or circumstances exist or because of applicable laws or government regulations.

