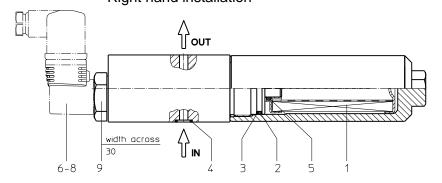
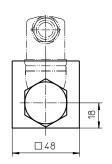
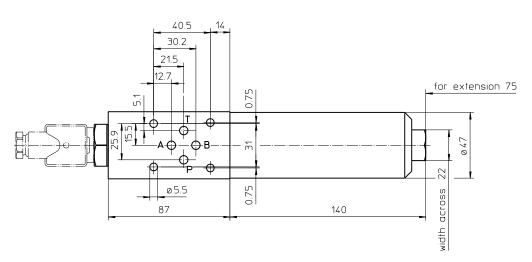
# Series HPZ 32 DN6 PN350

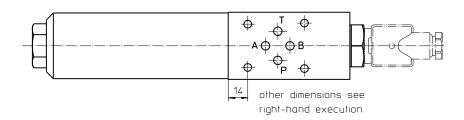
# Right hand installation







### Left hand installation



Weight: approx. 3,5 kg

Dimensions: mm

Designs and performance values are subject to change.



# Pressure Filter Series HPZ 32 DN6 PN350

### **Description:**

The HPZ series filter is a valve protection filter according to DIN 24340-A6. These pressure filters are mounted between the valve and manifold to provide extra protection for critical valves. The HPZ filter can be mounted on either side of the valve for easy filter maintenance, depending on the filter configuration.

The filter element consists of star-shaped, pleated filter material, which is supported on the inside by a perforated core tube and is bonded to the end caps with a high-quality adhesive. The flow direction is from outside to inside. Filter elements are available down to 5  $\mu m_{(c)}$ . Finer filtration is available upon request.

For cleaning the stainless steel mesh element (see special leaflets 21070-4 and 39448-4) or changing the filter element, remove the filter bowl and take out the element. The mesh elements are not guaranteed to maintain 100% performance after cleaning.

Eaton filter elements are known for high intrinsic stability and an excellent filtration capability, a high dirtretaining capacity and a long service life.

Eaton filter elements are available up to a pressure resistance of  $\Delta p$  160 bar and a rupture strength of  $\Delta p$  250 bar.

Eaton filter can be used for petroleum-based fluids, HW emulsions, water glycols, most synthetic fluids and lubrication fluids. Consult factory for specific fluid applications.

## 1. Type index:

1.1. Complete filter: (ordering example)

 HPZ. 32. 10VG. HR.
 E.
 P.
 -.
 Z.
 1.
 -.
 R.
 AE

 1
 2
 3
 4
 5
 6
 7
 8
 9
 10
 11
 12

1 series:

HPZ = pressure filter for sandwich stacking

- 2 nominal size: 32
- 3 | filter-material and filter-fineness:

80G, 40G, 25G, 10G stainless steel wire mesh 25VG, 16VG, 10VG, 6VG, 3VG microglass

4 | filter element collapse rating:

30 =  $\Delta p \, 30 \, bar$ 

HR =  $\Delta p$  160 bar (rupture strength  $\Delta p$  250 bar)

5 filter element design:

E = single-end open

6 sealing material:

P = Nitrile (NBR) V = Viton (FPM)

7 | filter element specification:

- = standardVA = stainless steel

8 process connection:

Z = sandwich stacking according to DIN 24340, T2

9 process connection size:

1 = A6 according to DIN 24340, T2

10 filter housing specification:

= standard

11 head design:

R = right-hand installation L = left-hand installation

12 clogging indicator or clogging sensor:

- = without

AOR = visual, see sheet-no. 1606 AOC = visual, see sheet-no. 1606

AE = visual-electric, see sheet-no. 1615

VS5 = electronic, see sheet-no. 1619

To add an indicator to your filter, use the corresponding indicator data sheet to find the indicator details and add them to the filter assembly model code.

1.2. Filter element: (ordering example)

**01E. 30. 10VG. HR. E. P.** -

1 series:

01E. = filter element according to company standard

2 nominal size: 30

3 - 7 see type index-complete filter

#### **Technical data:**

operating temperature: -10°C to +100°C

operating medium mineral oil, other media on request

max. operating pressure: 350 bar test pressure: 500 bar

process connection: sandwich stacking according to DIN 24340-A6 housing material: EN-GJS-400-18-LT, C-steel (filter bowl)

sealing material: Nitrile (NBR) or Viton (FPM), other materials on request

installation position: vertical (preferably) horizontal

volume tank: 0,1 l

Classified under the Pressure Equipment Directive 2014/68/EU for mineral oil (fluid group 2), Article 4, Para. 3. Classified under ATEX Directive 2014/34/EU according to specific application (see questionnaire sheet-no. 34279-4).

# Pressure drop flow curves:

#### Filter calculation/sizing

The pressure drop of the assembly at a given flow rate Q is the sum of the housing  $\Delta p$  and the element  $\Delta p$  and is calculated as follows:

 $\Delta p$  assembly =  $\Delta p$  housing +  $\Delta p$  element

 $\Delta p$  housing = (see  $\Delta p = f(Q)$  - characteristics)

$$\Delta p_{element}$$
 (mbar) =  $Q\left(\frac{l}{min}\right) x \frac{MSK}{10} \left(\frac{mbar}{l/min}\right) x v \left(\frac{mm^2}{s}\right) x \frac{p}{0.876} \left(\frac{kg}{dm^3}\right)$ 

For ease of calculation our Filter Selection tool is available online at <a href="www.eaton.com/hydraulic-filter-evaluation">www.eaton.com/hydraulic-filter-evaluation</a>

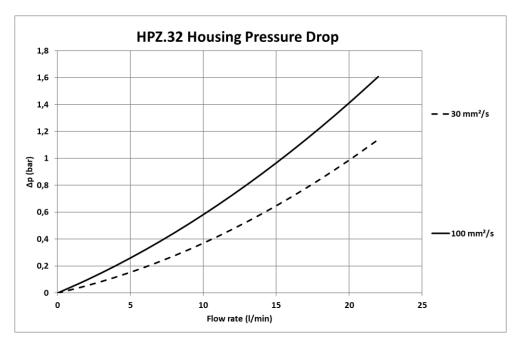
#### Material gradient coefficients (MSK) for filter elements

The material gradient coefficients in mbar/(l/min) apply to mineral oil (HLP) with a density of 0,876 kg/dm³ and a kinematic viscosity of 30 mm²/s (139 SUS). The pressure drop changes proportionally to the change in kinematic viscosity and density.

HPZ	VG					G		
	3VG	6VG	10VG	16VG	25VG	25G	40G	80G
32	10,116	7,023	4,496	3,915	2,674	0,2073	0,1935	0,1325

#### $\Delta p = f(Q)$ – characteristics according to ISO 3968

The pressure drop characteristics apply to mineral oil (HLP) with a density of 0,876 kg/dm³. The pressure drop changes proportionally to the density.



# Symbols:

without indicator







with visual-electric indicator AE50 / AE62



with visual-electric indicator AE70 / AE80 / AE90



with visual indicator AOR / AOC



with electronic clogging sensor VS5



# Spare parts:

item	qty.	designation	dimension	article-no.		
1	1	filer element	01E.30			
2	1	O-ring	32 x 2,5	306843 (NBR)	308268 (FPM)	
3	1	support ring	SRA 37 x 2,1 x 1	305466		
4	4	O-ring	9,25 x 1,78	304354 (NBR)	310268 (FPM)	
5	1	O-ring	11 x 3	312603 (NBR)	312727 (FPM)	
6	1	clogging indicator, visual	AOR oder AOC	see sheet no. 1606		
7	1	clogging indicator, visual-electric	AE	see sheet	see sheet no. 1615	
8	1	clogging sensor, electronic	VS5	see sheet no. 1619		
9	1	screw plug	20913-4	309	309817	

item 9 execution only without clogging indicator or clogging sensor

# **Test methods:** Filter elements are tested according to the following ISO standards:

ISO 2941	Verification of collapse/burst resistance
ISO 2942	Verification of fabrication integrity
ISO 2943	Verification of material compatibility with fluids
ISO 3723	Method for end load test
ISO 3724	Verification of flow fatigue characteristics

ISO 3968 Evaluation of pressure drop versus flow characteristics ISO 16889 Multi-pass method for evaluating filtration performance

North America

44 Apple Street Tinton Falls, NJ 07724 Toll Free: 800 656-3344 (North America only) Tel: +1 732 212-4700

Europe/Africa/Middle East Auf der Heide 2

Auf der Heide 2 53947 Nettersheim, Germany Tel: +49 2486 809-0

Friedensstraße 41 68804 Altlußheim, Germany Tel: +49 6205 2094-0

An den Nahewiesen 24 55450 Langenlonsheim, Germany Tel: +49 6704 204-0 Greater China

No. 7, Lane 280, Linhong Road Changning District, 200335 Shanghai, P.R. China Tel: +86 21 5200-0099

Asia-Pacific

100G Pasir Panjang Road #07-08 Interlocal Centre Singapore 118523 Tel: +65 6825-1668 For more information, please email us at *filtration* @eaton.com or visit www.eaton.com/filtration

© 2021 Eaton. All rights reserved. All trademarks and registered trademarks are the property of their respective owners. All information and recommendations appearing in this brochure concerning the use of products described herein are based on tests believed to be reliable. However, it is the user's responsibility to determine the suitability for his own use of such products. Since the actual use by others is beyond our control, no guarantee, expressed or implied, is made by Eaton as to the effects of such use or the results to be obtained. Eaton assumes no liability arising out of the use by others of such products. Nor is the information herein to be construed as absolutely complete, since additional information may be necessary or desirable when particular or exceptional conditions or circumstances exist or because of applicable laws or government regulations.

